

# God Mode

# Putting all your settings under one roof!

MEX has introduced one of the most advanced and powerful features ever which enables you to take control of your security & adminstration settings. God Mode gives you the freedom to make MEX look and behave exactly the way you want it to.









Security is one of the most important features in MEX, where its setup should be taken seriously to ensure you have a successful system. The way you setup your MEX system defines the overall quality and performance of your users' experience where the use of security allows you to tailor your system according to the exact needs of your users.

Here at MEX, we are continuously looking at ways to improve our software to make your life easier, which has encouraged us to develop one of the most advanced and powerful features ever – God Mode!

# **APPLY SECURITY**

Paint security settings over the elements of a form by clicking & dragging or simply by single clicking.



Working with grid placements, text, currency & more, you can alter settings & add important information with the ease of one controller.



#### **MANDATORY SETTINGS**

Select the Mandatory Option and paint over the desired controls where you get a visual indicator of what has been applied.

# **CHANGE FIELD NAMES**

Click labels, tabs, buttons or whichever text you want to change and just edit the name right there as you use MEX.



# God Mode

God Mode is a complete admin control centre which puts all of your settings under one roof. We have blended the administration of MEX with its day-to-day usage by giving you the freedom to make MEX look and behave exactly the way you want it to. This mode allows you to work through the MEX system to apply security and mandatory settings, change field names and add custom fields with ease without jumping between the original setup forms.


Ease of use is an integral element for MEX where God Mode enhances our philosophy to provide a user-friendly and simple system. This tool makes MEX even easier to implement, simplifies the setup and strengthens the backbone of the system – security!

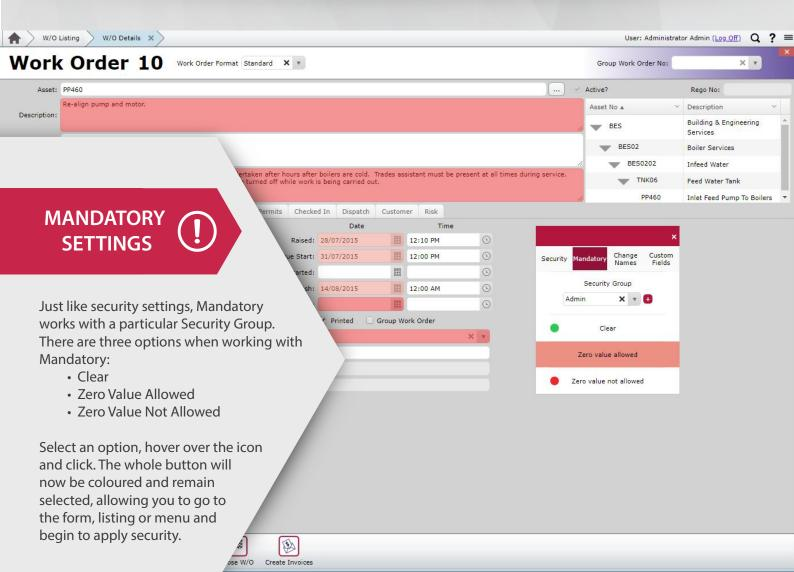
# What is God Mode?

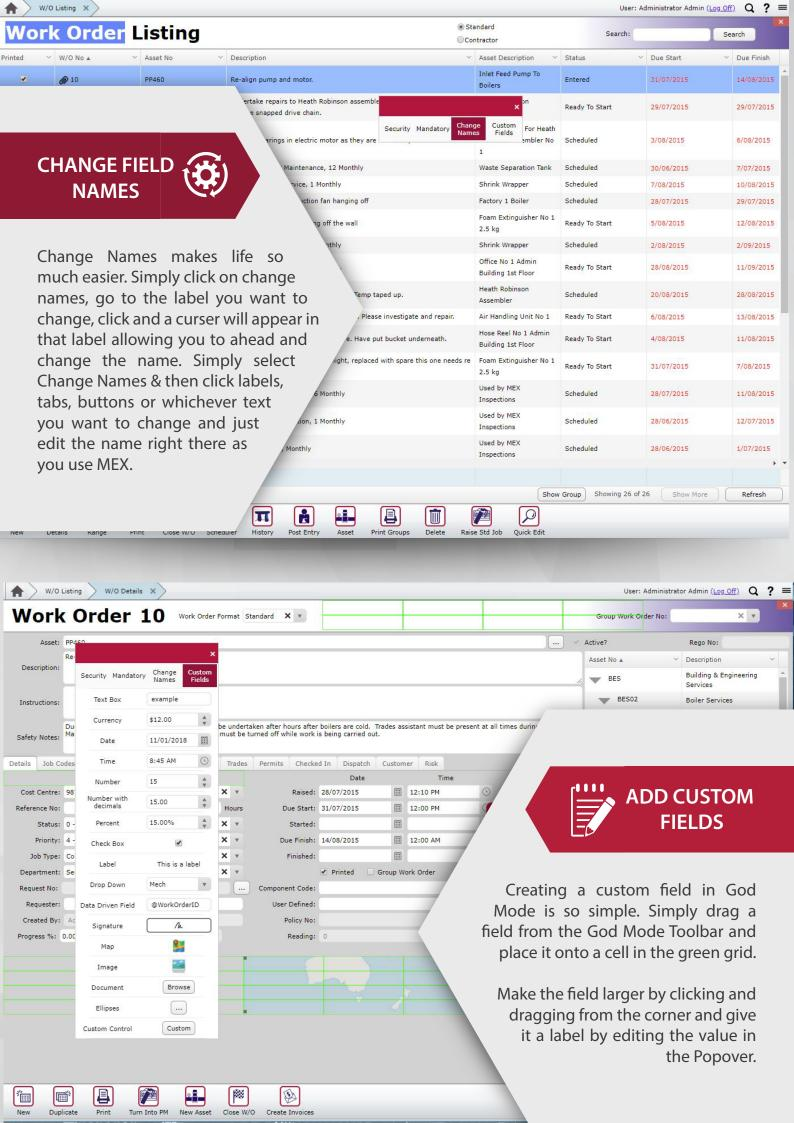
This mode allows you to apply security, mandatory settings, change names and custom fields without the headache of jumping between the setup forms.

You can glide through the MEX system, changing labels and securing text, without having to navigate through a series of separate configuration forms. Accessing God Mode

User: Administrator Admin (Log Off) MEX Today... Language: English (Australia) MEX Dashboard MEX Ops Options Import/Export Data Scheduled Tasks God Mode Edit Security Edit Change Names Edit Custom Fields Download Extension Server Download MEX Out of Browser Download Report Designer Get Remote Support Get Support Screen Recorder MEX Help About MEX... Loa Out







# **FAQs**

# Why would you need it?

God Mode transforms the way you use the MEX Maintenance Software. It's a one-step tool that enables you to take control of security and administration settings as well as providing a platform to customise your system to suit your needs.

#### What are the main features?

- · Floating, remote-style control centre with full security administration functionality
- Click and drag security setup on any listing, menu and form in MEX
- Colour-coded markers on listings and forms to allow for quick and easy editing as well as previewing what settings are already in place
- The ability to change text on any label, button, heading and more throughout MEX and all on the fly
- · Customise any form with ease with a multitude of drag and drop controls

### How do you activate God Mode?

To access God Mode you must login with an account which has no security group assigned to it. Simply access God Mode via the Hamburger menu in the latest version of MEX Maintenance Software (Build 74) or use the keyboard shortcut *Alt* + *G*. This will bring up the God Mode floating toolbar.

# What benefits can I get out of using God Mode?

MEX God Mode allows you to do the same things, simpler. God Mode saves you time and ensures that security and administration setup is as easy and effective as it should be. Allowing you to use your time to concentrate more on maintenance than setting up your systems security.

## What happens to my existing security setups?

All existing security setups remain and are accessible using God Mode functionality in addition to the original MEX Security setup process.

### What happens to my existing Change Name changes?

All existing change name settings remain and are accessible using God Mode functionality in addition to the original Change Name Setup process.

### Do the settings transfer over to an iPad or iPhone?

Yes, they do. Security set using God Mode is transferred over to iOS devices when you access MEX through your devices browser.

# How can users be restricted from accessing God Mode?

Just as you set up security on elements in MEX, God Mode can be disabled, allowing administrators to decide who sees what.











